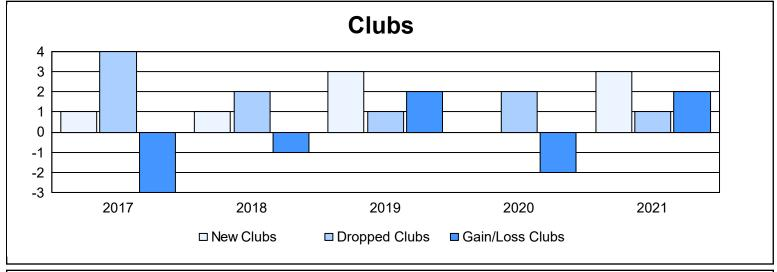
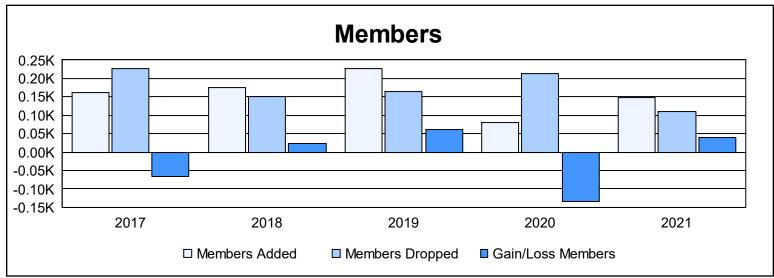
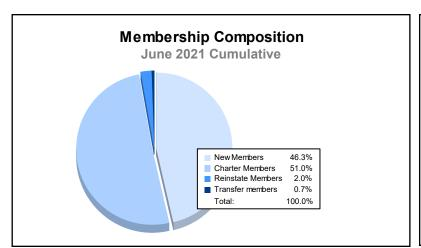
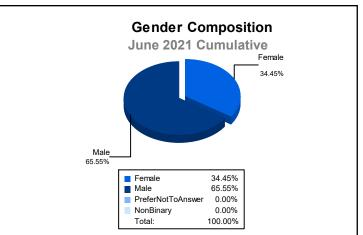
District U 1 As of June 2021 Cumulative

Year	New Clubs	Dropped Clubs	Gain/ Loss Clubs	New Members	Charter Members	Reinstate Members	Transfer Members	Total Member Added	Total Members Dropped	Gain/ Loss Members
2016-2017	1	4	-3	104	39	7	11	161	226	-65
2017-2018	1	2	-1	133	24	13	4	174	150	24
2018-2019	3	1	2	84	121	8	13	226	165	61
2019-2020	0	2	-2	71	2	3	3	79	213	-134
2020-2021	3	1	2	69	76	3	1	149	110	39
Average	2	2	0	92	52	7	6	158	173	-15









MBR0065 Page 2 of 2 2/5/2022 4:57:06AM